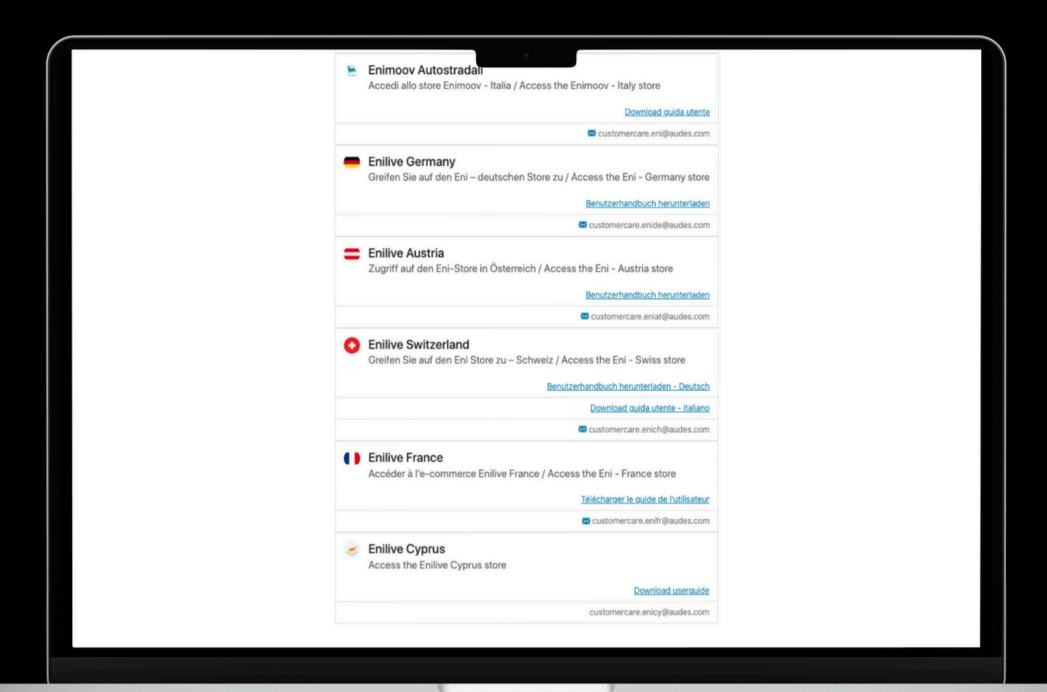


Indice

Pre-Login	Page 03
Login and registration	Page 04
Homepage	Page 05
Account	Page 06
Items selection	Page 07
Product page	Page 08
Cart	Page 09
Checkout	Page 10

Pre-Login

Follow the link **diviseeni.audes.com** and then scroll down and click on the section you belong to in order to access the website.



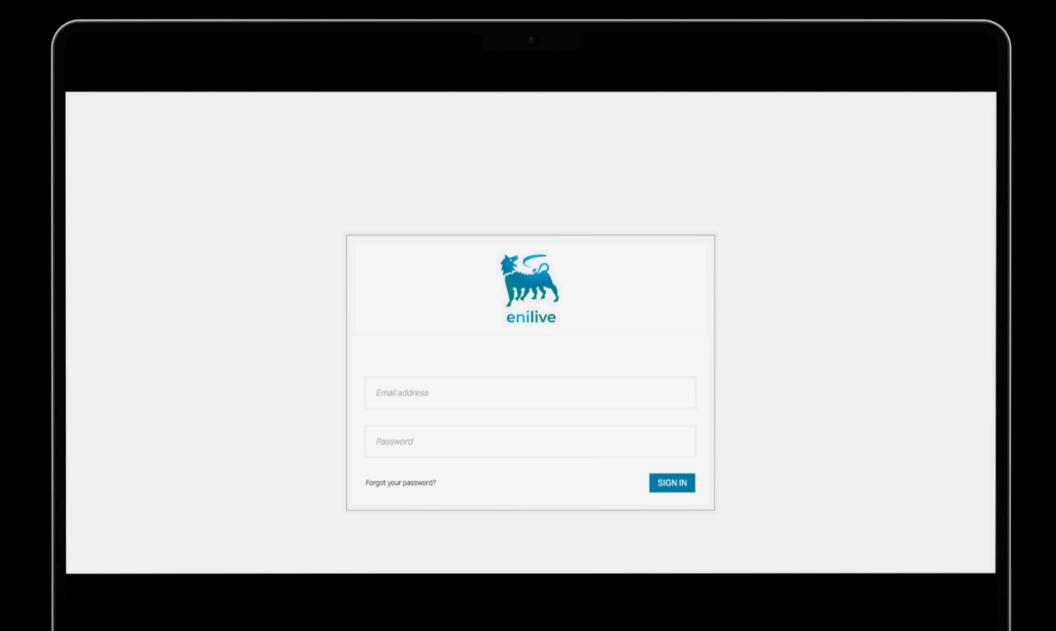
Login and registration

Once you click on your section, the login page will open.

If this is your first time accessing the site, click on 'Forgot your password?' and then enter your company email.

You will receive an **email** containing a link to set your password. After setting it, you can log in to the platform using the new credentials you've created. Remember to save your credentials for quicker login.

For future logins, or if you're already registered, you can simply enter your email and password, and click 'Login'.

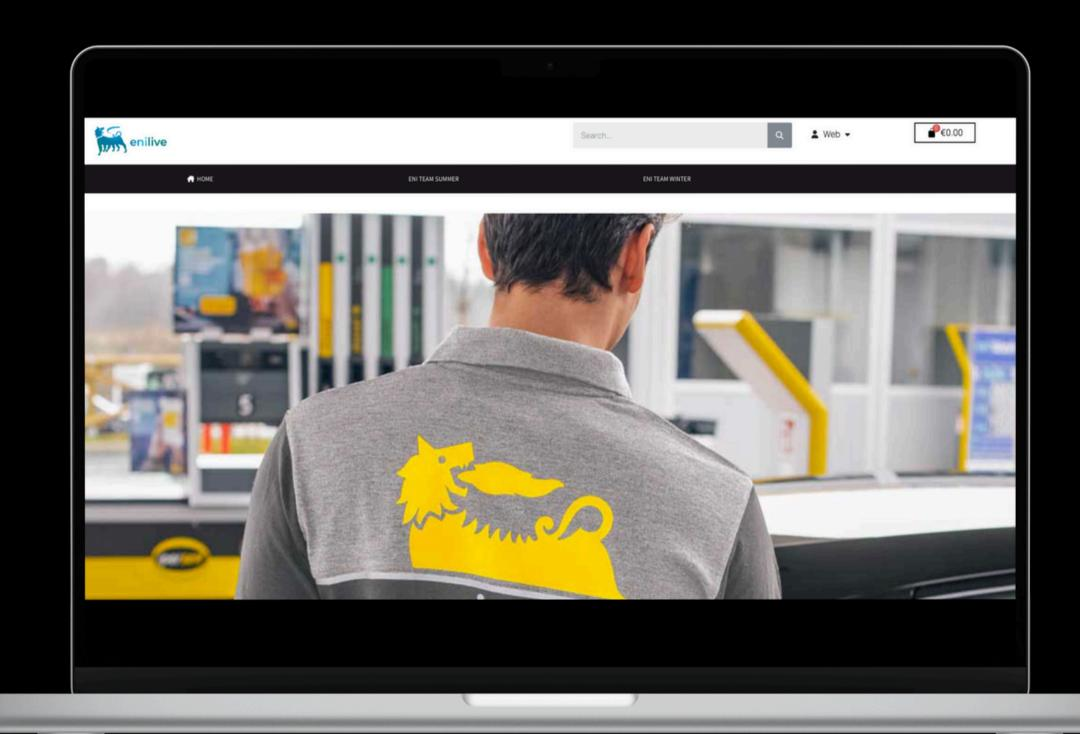


Homepage

Once you log in, you will see the homepage of the site. From the navigation menu at the top, you can select the category "ENI TEAM SUMMER", "ENI TEAM WINTER" and discover the related range of items.

On the right side of the navigation bar, by clicking on the icon, you can view the cart and then proceed with your order.

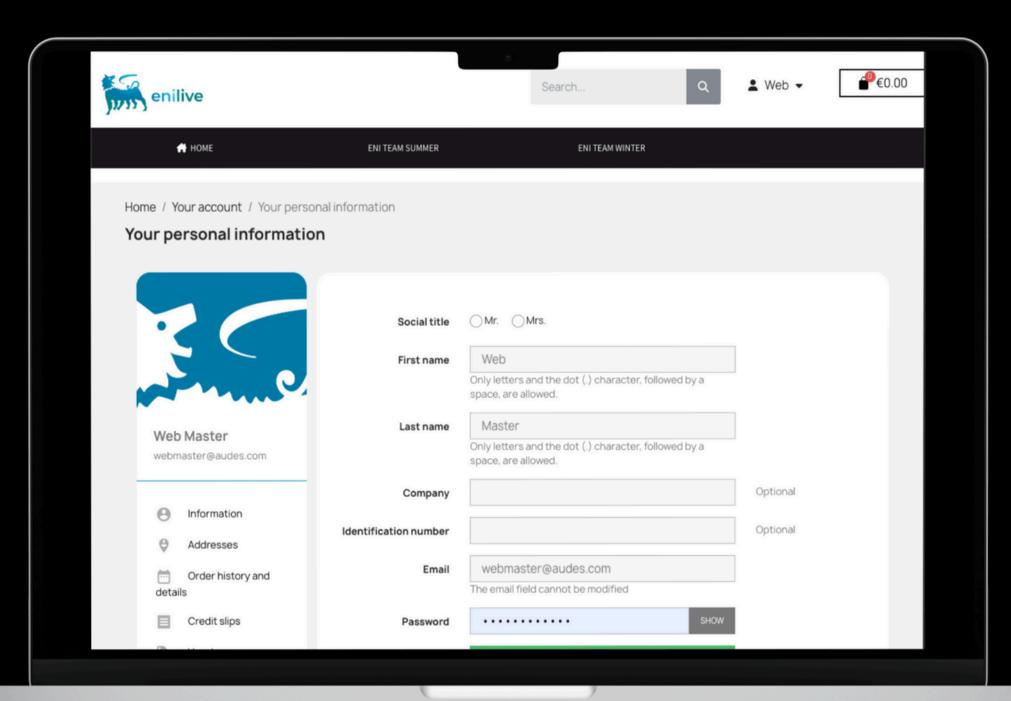
By clicking on the icon and next to your name, you can access your account and related information.



Account

From the account page, you can view the following information:

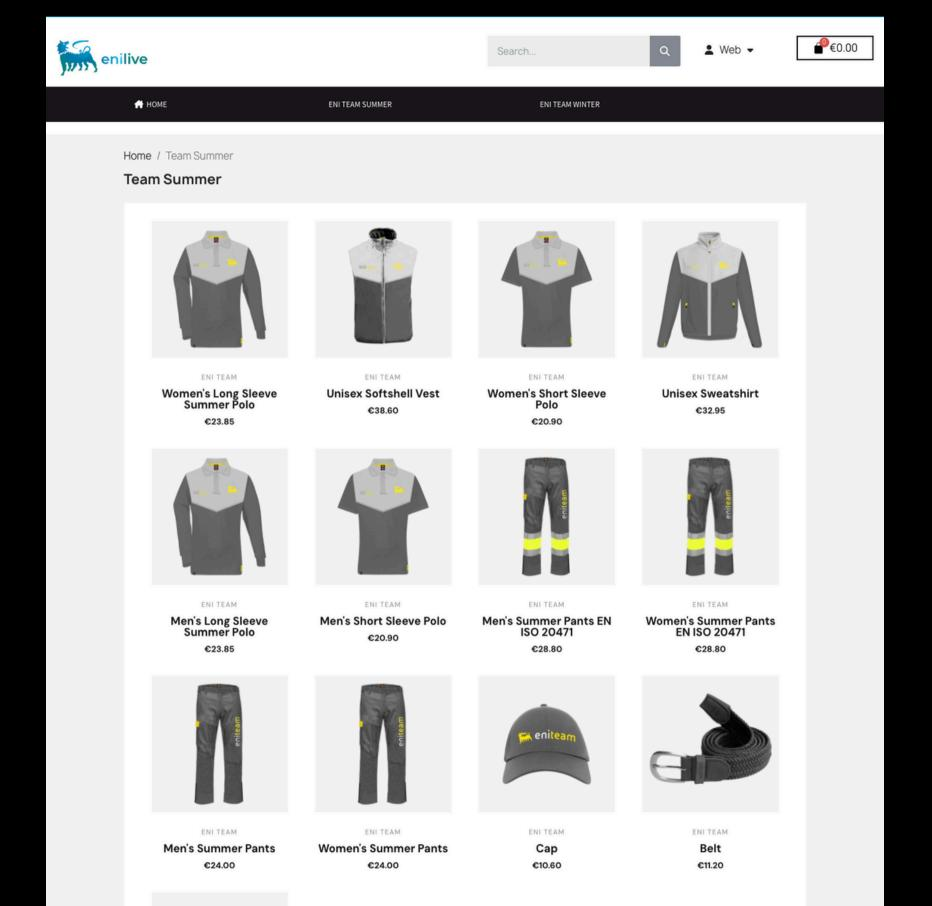
- **Information**: Use this page to modify your name or password.
- Addresses: From this tab, you can add or modify your addresses.
- Orders: Check your orders here, along with their status, details, and invoices.
- Credit Notes: You can consult any credit notes here.
- Vouchers: Here, you can view the vouchers assigned to you, in case you can take advantage of them.



Items selection

By entering one of the categories from the navigation menu, you can discover the related range of items.

By clicking on the desired item, you will access the **complete product sheet** where you can select the desired size and quantity.



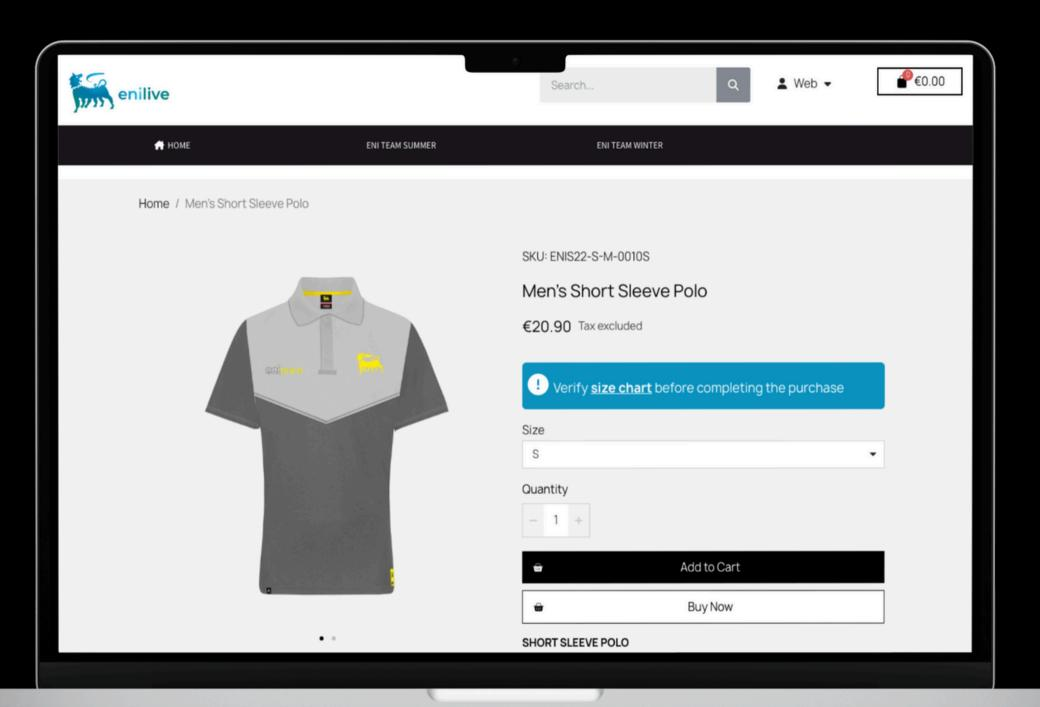


Product page

Explore all the details of the item, such as the price, description, and composition.

Consult the **size guide** below the product image to ensure you choose the size that best fits you.

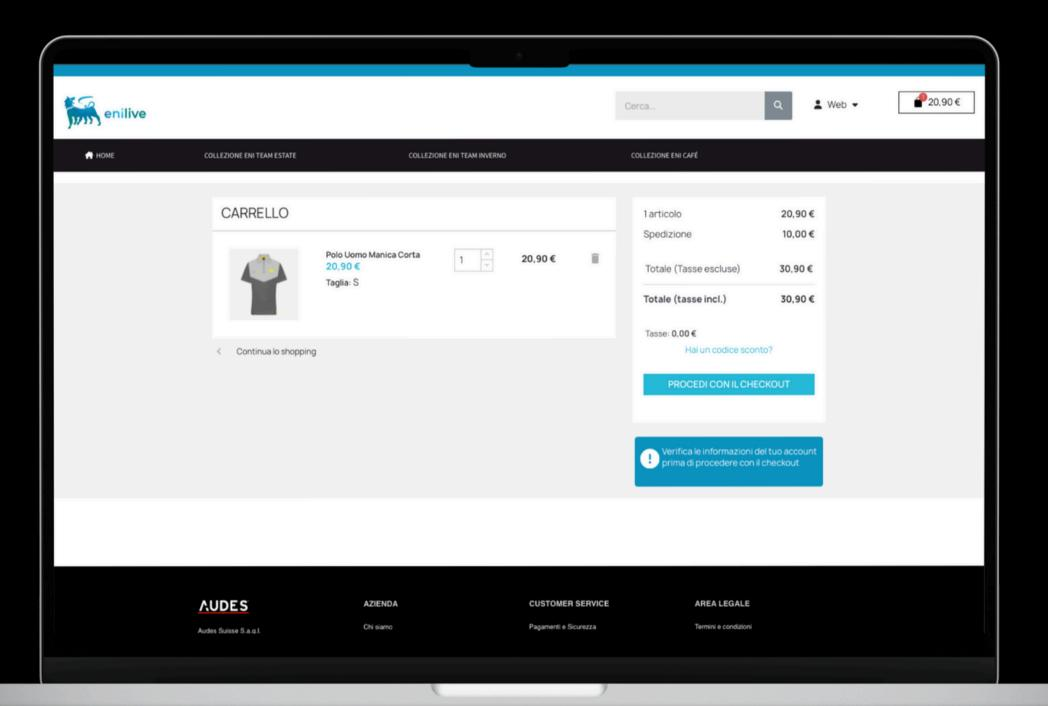
Select the size and quantity of items you desire, and finally add them to the cart by clicking the appropriate button 'Add to Cart'.



Cart

In the cart, from the icon in the top right, you can see a summary of the selected items, estimated shipping costs, and the total of your order.

Proceed to checkout by clicking on 'Proceed to Checkout' or continue shopping by clicking on 'Continue Shopping'.



Checkout

Fill in the necessary information regarding the shipping address to complete the order and click on continue.

Select your preferred payment method from:

- Online payment (Stripe)
- Bank transfer

Accept the terms and conditions, and then click on 'Submit Order' to finalize your purchase. You will receive a confirmation email.



For any further information, from Monday to Friday, between 8:30 AM and 5:30 PM, you can email customercare.enicy@audes.com.

